



### Peoria

Diversity Initiative 2021

# Fire/Rescue Department

### **Abbreviations Legend**

- African American (AAM)
- Hispanic (H)
- Caucasian (C)
- Asian (A)
- Indian (I)
- Other (O)
- Female (F)
- Male (M)

# Community Partnerships





In 2016, PFD entered into a joint partnership with Peoria Public Schools and Illinois Central College.

Established the Dual Credit WCTC program for Seniors and Juniors

**EMT** 

Fire Service Technology

**BOTH PROGRAMS CONTINUE ON TODAY** 

#### Initiatives of Change / Recruitment Activities

- 2016 redeveloped the Fire Cadet apprenticeship program.
  - 2016 hired 3 cadets (1 AAM, 1 CM, 1 AAF).
  - 2017 hired 3 cadets (1 AAM, 1 HM, 1CF)
  - In 2018 the Fire Cadet program was cut due to a contractual agreement stating that if there were cuts to the Fire department the cadet program would be eliminated.
- Fire Explorer Program
  - Operates independently of the PFD and continues on today.

- 2020 backed off recruitment due to lack of hiring and Covid.
- 2021 recruitment efforts resumed.
  - Attended local events such as Night Out Against Crime and Juneteenth Fest.
  - Attended collegiate job fairs.
  - Online and social media outlets were utilized to reduce cost.
  - Billboard ads with diversity as the theme.
  - Handout informational postcards
  - Open Gym Sessions for CPAT.



#### **Operations Line personnel**

- 6 Battalion Chiefs
- 48 Fire Captains
- 48 Fire Engineers
- 58 Firefighters

Operations Division is the initial personnel on-boarding position for the department.

160 compliment when all positions filled

#### Diversity Rank Structure Line – Admin. Personnel

- 157 current line personnel
- 1 CF Fire Battalion Chief
- 1 AAM Fire Battalion Chief
- 5 AAM Fire Captains
- 1 AM Fire Captain
- 1 AAM Fire Engineer
- 2 HM Firefighter
- 10 AAM Firefighters
- 2 CF Firefighters

- 5 Command Staff (4CM & 1 AAM)
- 2 mechanics (2CM)
- 6 staff prevention positions (1 AAM,5CM)
- 1 Staff Training positions (1 AAM)
- 1 Fiscal Technician (CF)
- 2 Administrative Specialist (1 AAF, 1 CF)

## Current Promotional Lists

- Battalion Chief List Expiring in 2023
- \* 10 CM
- \* 2 AAM
- \*1AM
- Captain's List Expiring in 2022
- \* 17 CM
- \*1AAM

## Separation and On-boarding

- Retirements in 2020
  - 7 CM
  - 7 AAM
  - 1 HM

Retirements in 2021

- \* 5 CM
- \*1AAM
- \* 1 AM

The Peoria Fire/Rescue
 Department on-boarded 16
 Firefighters in 2021.

- \* 10 CM
- \* 5 AAM
- \* 1 HM

• Resignations since 2018

- \* 7 CM
- \* 4 AAM
- \* 1 CF

## CHANGES IN 2021

16 FIREFIGHTERS WERE HIRED IN 2021

5 AAM = 31%

1 HM = 6%

 $10 \, \text{CM} = 62\%$ 

Total protected class hiring 37%





# **Current Hiring Pool Results**

 The Fire Department is currently in the process of establishing a new pool. The current hiring pool has 1 CM left in it.

New pool will be established March 2022.




# Testing Breakdown

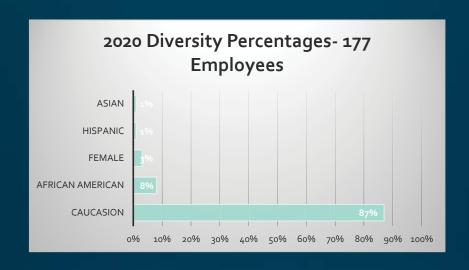


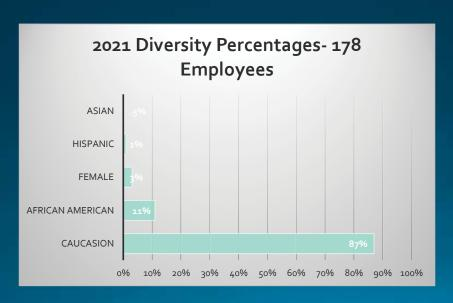
					2020 FIF	L									
					TESTING STATISTICS										
					Effective: March 4, 2020										
	White	Black	Hispanic	<u>Asian</u>	Indian	Other		White	Black	Hispanic	Asian	Indian	Other		
							TOTAL MALE							TOTAL FEMALES	TOTALS
APPLICATIONS RECEIVED	<mark>66</mark>	<mark>37</mark>	<mark>4</mark>	2	0	2	111	<mark>7</mark>	<u>5</u>	O	0	O	2	<mark>14</mark>	<mark>125</mark>
NO DOCUMENTS OR CPAT	<mark>15</mark>	<b>1</b> 3	<mark>o</mark>	0	0	<u>1</u>	<mark>29</mark>	<mark>7</mark>	3	<mark>0</mark>	0	<mark>0</mark>	<mark>2</mark>	<mark>12</mark>	<mark>41</mark>
WITH DOCUMENTS; NO CPAT	7	4	<u>1</u>	0	O	<mark>o</mark>	<mark>12</mark>	O	2	O	0	o	<mark>0</mark>	2	<mark>14</mark>
WITH CPAT; NO DOCUMENTS	1	o	<mark>o</mark>	<u>о</u>	O	<mark>o</mark>	1	0	<mark>o</mark>	<mark>0</mark>	0	<mark>0</mark>	<mark>0</mark>	<mark>o</mark>	1
FAILED WRITTEN	14	8	0	2	0	0	- 24	0	<mark>o</mark>	0	0	o	<mark>o</mark>	0	- 24
NO SHOW WRITTEN			2	o O	0	<u>о</u>	<mark>6</mark>	0	<mark>o</mark>	<mark>o</mark>	0	0	<mark>o</mark>	o O	<u>6</u>
PLACED INTO POOL	<mark>27</mark>	10	1	<u>о</u>	0	1	39	0	o	0	0	o	<mark>0</mark>	<u> </u>	39

#### Current Diversity Percentages

- A total of 178
  employees represent the
  Peoria Fire/Rescue
  Department, down from a
  high of 214 in 2014.
- African American11%
- Caucasian 87%
- Hispanic 1%
- Asian .5%
- Female 3%
- Male 97%













# Questions?